# THZ-B

#### THZ-B Detectors and T-Rad Modules



## AVAILABLE MODELS



THZ2.5B-BL (2.5 mm-Organic Black)



THZ5B-BL (5 mm-Organic Black)



THZ9B-BL (9 mm-Organic Black)

## **KEY FEATURES**

## 1. RELATIVE MEASUREMENTS FROM 0.1 TO 30 THz

Broadband, room temperature operation, easier to use and less expensive than a Golay cell

## 2. MEASURE POWER FROM nW TO mW

With state of the art pyroelectric sensors, measure down to 100 nW with 2 nW resolution

## 3. USE WITH T-RAD THZ MODULE OR T-RAD-ANALOG POWER MODULE

Each head can be connected to an oscilloscope using the analog power module (T-Rad-Analog) or directly to a PC with the digital power module (T-Rad)

## 4. SEVERAL SENSOR SIZES AVAILABLE

Choice of 2.5 mm, 5 mm and 9 mm diameter

## 5. CALIBRATED AT 0.63 μm

All THz detectors are calibrated at a single wavelength (0.63  $\mu m)$  and include a typical wavelength correction data from 0.25 to 440  $\mu m$ . They are used for relative measurements outside that range.

## 6. SDC-500 OPTICAL CHOPPER

All THZ-B detectors require the use of an optical chopper, like our SDC-500, to sync the signal at either 5 Hz (DA models) or 25 Hz (DZ models)

## 7. USER-FRIENDLY SOFTWARE WITH MANY FEATURES (WITH T-RAD MODULE)

Strip Chart, Histogram, Full Statistics, Tuning Needle with min/max indicators and Data Logging

## **ACCESSORIES**



Stand with Delrin Post (Model Number: 200428)



T-Rad-Analog Analog Power Supply



Removable IR Windows (Various types available)



Winston Cone



SDC-500 Digital Optical Chopper



Pelican Carrying Case

## SEE ALSO

TECHNICAL DRAWINGS 132
ABSORPTION CURVES 134
LIST OF ALL ACCESSORIES 186

### APPLICATION NOTES

THZ MEASUREMENT:
PYROELECTRIC VS GOLAY CELL

THZ CALIBRATION

THZ-WC-13:

WINSTON CONE ACCESSORY 202172
SDC-500 DIGITAL OPTICAL CHOPPER 202154

THZ SETUP 202177

Watch the Demo video available on our website at <a href="https://www.gentec-eo.com">www.gentec-eo.com</a>

# THZ-B



## **SPECIFICATIONS**

	THZ2.5B-BL	THZ2.5B-BL		THZ5B-BL		THZ9B-BL	
MAX AVERAGE POWER	2 mW	2 mW		20 mW		20 mW	
EFFECTIVE APERTURE	2.5 mm Ø	2.5 mm Ø		5 mm Ø		9 mm Ø	
COMPATIBLE MODULES	T-Rad and T-Rad-Analog		T-Rad and T-Rad-Analog		T-Rad and T-Rad-Analog		
MEASUREMENT CAPABILITY	With T-Rad	With T-Rad-Analog	With T-Rad	With T-Rad-Analog	With T-Rad	With T-Rad-Analog	
Spectral Range <sup>a</sup>							
Frequency	0.1 - 30 THz		0.1 - 30 THz		0.1 - 30 THz		
Wavelength	3000 - 10 μm		3000 - 10 μm		3000 - 10 μm		
Max Measurable Power	2 mW	7.5 µW	20 mW	43 μW	20 mW	150 μW	
Noise Equivalent Power (NEP)	2 nW	2.0 x 10 <sup>-10</sup> W/(Hz) <sup>1/2</sup>	5 nW	1.0 x 10 <sup>-9</sup> W/(Hz) <sup>1/2</sup>	50 nW	3.0 x 10 <sup>-9</sup> W/(Hz) <sup>1/2</sup>	
Rise Time (0-95%)	≤ 0.2s		≤ 0.2s		≤ 0.2s		
Sensitivity (Typical)	N/A	400 kV/W	N/A	70 kV/W	N/A	20 kV/W	
Chopping Frequency <sup>b</sup>	25 Hz	5 Hz	25 Hz	5 Hz	25 Hz	5 Hz	
DAMAGE THRESHOLDS							
Max Average Power Density (@ 1064 nm)							
PHYSICAL CHARACTERISTICS							
Effective Aperture	2.5 mm Ø	2.5 mm Ø		5 mm Ø		9 mm Ø	
Sensor	Pyroelectric	Pyroelectric		Pyroelectric		Pyroelectric	
Absorber	BL	BL		BL		BL	
Dimensions	66.0Ø x 46.5D mm	66.0Ø x 46.5D mm		66.0Ø x 46.5D mm		66.0Ø x 46.5D mm	
Weight	227 g		227 g		227 g		
ORDERING INFORMATION	With T-Rad	With T-Rad-Analog	With T-Rad	With T-Rad-Analog	With T-Rad	With T-Rad-Analog	
Product Name (including stand)	THZ2.5B-BL-DZ	THZ1.5B-BL-DA	THZ5B-BL-DZ	THZ5B-BL-DA	THZ9B-BL-DZ	THZ9B-BL-DA	
Product Number	202912	202913	202299	202298	202301	202300	
Modules	T-Rad: 201849 / T-	Rad-Analog: 202306					

Specifications are subject to change without notice

T 418.651.8003 | 1888 5GENTEC | F 418.651.1174 | info@gentec-eo.com

a. Projected Spectral Range.
From 10 to 440 µm, spectrometer measurement.
From 440 to 3000 µm, relative measurement only.
This spectral range is subject to change.

b. SDC-500 Digital Optical Chopper sold separately.

SPECIAL PRODUCTS

# THZ-B



## T-Rad

The T-Rad is a microprocessor-based digital radiometer that includes a 12-bit ADC and unique DSP Lock-In Software. It is powered by a USB connection, which also acts as a Virtual COM port. When a THZ-B Terahertz Pyroelectric detector is plugged into the T-Rad module, the module reads the content of the head's EEPROM, which identifies the detector and provides calibration and wavelength correction data. The LabView Software supplied with the device makes it very easy to set up the radiometer, measure a THz or broadband source and record data. The software is compatible with Windows XP, VISTA and 7.

# T-Rad (Front View) T-Rad (Rear View)

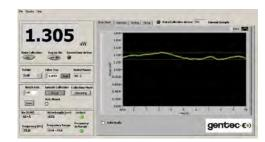
## **SPECIFICATIONS & FEATURES**

T-Rad	
Compatible Detector Heads	THZ-B-DZ
Full Scale Ranges	200 nW - 200 mW *
Power On Light	Green
Detector Input	DB-15
Analog Output	BNC Connector - 0 to 3.6 V
Computer Connection	USB (Virtual COM Port)
Trigger Input (TTL)	BNC Connector
Product Number	201849

<sup>\*</sup> Actual ranges vary based on the THZ-B detector selected

## INSTRUMENT CONTROL AND STRIP CHART

Instrument controls and the radiant power measurement are always visible, making it easy to change the radiometer settings, no matter which display tab is selected. Instrument controls include: Range, Filter Tau, Batch Size, Data Collection Mode, Reset Options, and a Null button for background cancellation. In addition, there are more set up and operation status indicators including: detector Rv, Wavelength, Frequency (actual), Locked and Frequency in Range lights. The Strip Chart displays the Radiant Power measurement in Watts, either continuously or by the batch. Select full scale, auto scale or use our manual scaling option.




## INSTRUMENT CONTROL AND TUNING NEEDLE

The "TUNE" tab selects the very useful "Tuning Needle" display. This is a simulated analog meter whose speed is determined by the "filter tau" setting. It is expected to be used during the set-up of a radiometer with a source. The "tau" value is usually set to a small value when aligning the probe to the source (i.e. when peaking the reading). There is a button control to select "full scale", "min-max" or "reset". In the "min-max" mode, the indicators are "blue" for the minimum power and "red" for the maximum power.



**OEM DETECTORS** 

# THZ-B



## INSTRUMENT CONTROL AND STATISTICS

In the "Statistics" tab there are 4 large windows that contain the statistics for the selected batch, including: Minimum, Maximum, Standard Deviation and Mean, expressed in Engineering Notation. Standard Deviation can be displayed in Watts or as a % that is user-selectable. There is also a window that shows the bandwidth of the Digital Band Pass Filter based on the user selected "Filter Tau" (0.100 to 100 seconds). A lower time constant is helpful when setting up, and a longer one when making measurements, especially on the lower ranges of the instrument.



## THZ-B-DA DETECTOR AND OSCILLOSCOPE

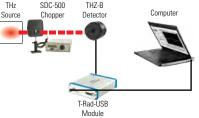
Here is a basic analog set up that would be useful if the optical power of the source was about 5 µW or greater. The output of the THZ5B-BL-DA detector would be approximately 600 mV @ 5 Hz chopping frequency, giving plenty of signal for an oscilloscope. Simply read the voltage output and divide by the Rv factor (V/W) of the detector to measure the intensity of the source in Watts. Also consider applying a wavelength correction factor under certain circumstances.



## THZ-B-DA DETECTOR AND LOCK-IN AMPLIFIER

This is another analog set-up option that we recommend if you have to measure very low power levels (i.e. less than  $5 \mu W$ ) where the signal may be buried in the broadband noise. The voltage output of the analog THZ-B-DA detector, powered by our T-Rad-Analog, is routed to the Lock-In Amplifier input, and the Sync Output of our SDC-500 Chopper is connected to the reference input. The Lock-In Amplifier will lock on the chopping frequency and you can dial in a long integrating time and measure a very low RMS voltage. The voltage divided by our Voltage Responsivity (V/W) equals the power of the source.





## THZ-B-DZ DETECTOR AND T-Rad MODULE

Although analog solutions are available, for simplicity, convenience and sensitivity, we recommend you choose our THZ-B-DZ detectors and the T-Rad Digital Radiometer. Our unique DSP Lock-In Amplifier software provides a function much like the Analog Lock-In, but is so much easier to use. It also addresses thermal drift of the sensor and allows you to display the power measurement and complete statistics directly in digital and graphic formats. Set the range, null the background, set the filter tau (bandwidth) and make the measurement. It's that easy!